# Revelator 5<sup>1</sup>/<sub>4</sub> Midwoofer



**Type Number: 15W/8531K01** 

#### Features:

The Revelator series has for years been celebrated for producing the best sounding electro dynamic transducers in the world. Since ScanSpeak was founded in 1970, the audio engineers and R&D experts working on the line have been on a quest to create drivers that reveal all the sound in recordings, hiding nothing from the listener. This quest has resulted in several revolutionary inventions that remove distortion in the magnet systems and in the moving parts of the speaker. The philosophy is that the sound has to be very dynamic, giving a perfect transient response and providing tonal balance.

One of the latest inventions realized in the Revelator midrange design is the sliced paper (or wood) cone, which reduces break-up modes in the membrane dramatically. The result is an undisputed clarity in sound.

Driver Highlights: Low loss linear suspension, sliced paper cone, SD-1 motor



#### Specs:

#### **Electrical Data**

Nominal impedance Minimum impedance Maximum impedance DC resistance

Voice coil inductance

**T-S Parameters** 

Resonance Frequency
Mechanical Q factor
Electrical Q factor
Total Q factor
Force factor
Mechanical resistance
Moving mass
Suspension compliance
Effective cone diameter
Effective piston area
Equivalent volume
Sensitivity, (2.83V/1m)

Ratio BL/ (Re)

Ratio fs/Qts

Zn 8 ohm Zmin -- ohm Zo -- ohm Re 5.8 ohm Le 0.35

mΗ

fs 32 Hz Qms 5.23 Qes 0.44 Qts 0.4 BI 5.9 Tm Rms 0.5 Kg/s

Mms 13 g Cms -- mm/N D -- cm Sd 95 cm Vas 28 ltrs 84.5 dB

--F -- Power handling

100h RMS noise test (IEC) Long-term Max Power (IEC 18.3) Max linear SPL (rms) @ power Short Term Max power (IEC 18.2)

Voice Coil and Magnet Parameters

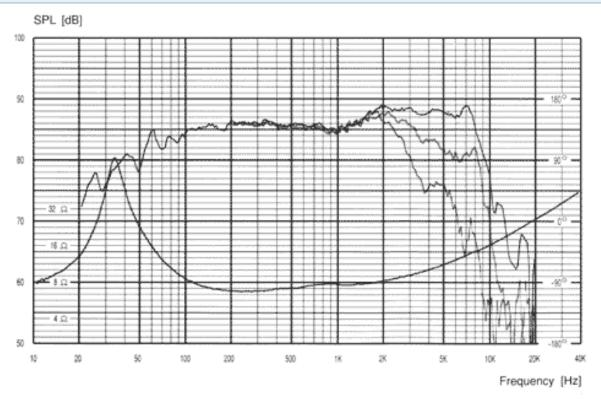
Voice coil diameter
Voice coil height
Voice coil layers
Height of the gap
Linear excursion +/Max mech. excursion +/Flux density of gap
Total useful flux
Diameter of magnet
Height of magnet
Weight of magnet

Notes: IEC specs refer to IEC 60268-5 third edition. All ScanSpeak products are RoHS compliant. 60 W -- W -- dB/W

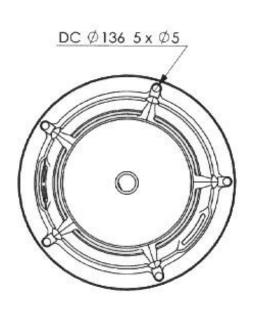
-- W

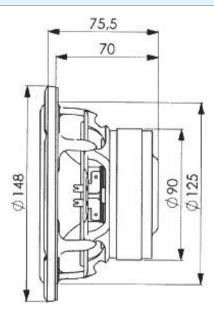
38 mm
-- mm
--- mm
6.5 mm
9 mm
-- mWb
-- mWb
-- mm
-- Kg

## Frequency: 15W/8531K01



### Mechanical Dimensions:15W/8531K01





Drawing Dimensions
Outside Diameter
Flange Thickness
Magnet Diameter
Cutout Diameter
Interior Depth
Hole Diameter
Screw Circle Diameter